

## MT8870A

Universal Wireless Test Set

# MT8870A Universal Wireless Test Set Product Introduction



Version 1.00 September 2012

**Anritsu Corporation** 



### Contents

- Anritsu Mobile Communications Equipment Test Solution
- MT8870A Product Introduction
  - Test set for Manufacturing
  - MT8870A/MU887000A Features
- Application Examples
  - Smartphone Manufacturing
  - Communication Module Manufacturing



### MT8870A Universal Wireless Test Set Introduction

- Anritsu Mobile Communications Equipment Test Solution
- MT8870A Product Introduction
  - > Test set for Manufacturing
  - ➤ MT8870A/MU887000A Features
- Application Examples
  - Smartphone Manufacturing
  - Communication Module Manufacturing



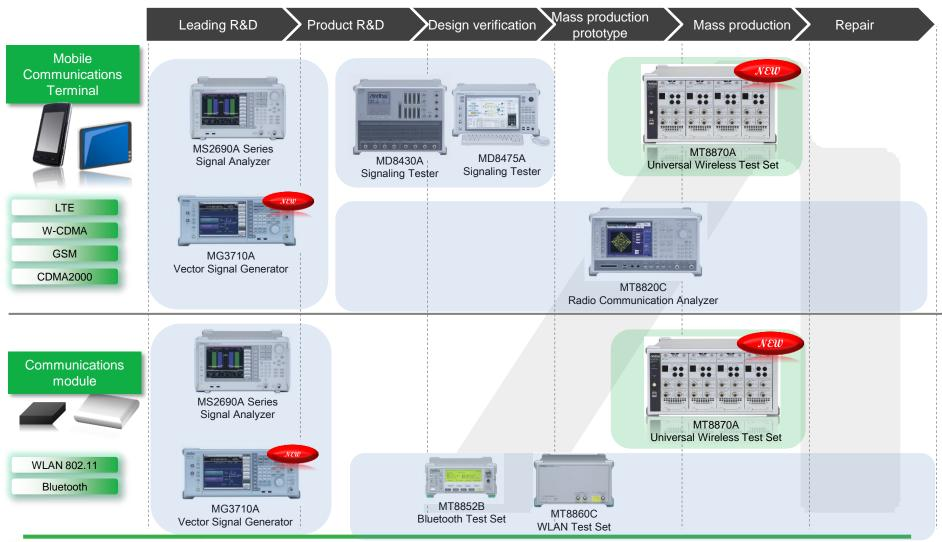
## **Evolving Wireless Devices**

- Today's smartphones and tablets use a variety of wireless standards. Wireless communications are continuing to evolve to meet users' needs and wireless applications are becoming part of everyday life.
- R&D and manufacturing of mobile terminals and communications modules require support for assorted wireless tests to assure continuing product quality.
- Manufacturing of multi-wireless-standard mobiles and modules requires configuration of an efficient and low-cost test environment.





## Solutions from R&D to Manufacturing



Discover What's Possible™





### MT8870A Universal Wireless Test Set Introduction

- Anritsu Mobile Communications Equipment Test Solution
- MT8870A Product Introduction
  - Test set for Manufacturing
  - MT8870A/MU887000A Features
- Application Examples
  - Smartphone Manufacturing
  - Communication Module Manufacturing



## Test Set for Manufacturing



- All-in-one platform accommodating four test modules
- Platform for production lines
- High-speed CPU and large memory in each installed module
- Supports latest manufacturing technologies



## Supports Multiple Wireless Technologies

- GSM/W-CDMA/C2K/LTE
- WLAN 802.11a/b/g/n/ac
- Bluetooth
- FM
- GNSS (GPS)
- Digital broadcasting

### **Expandability/Potential**

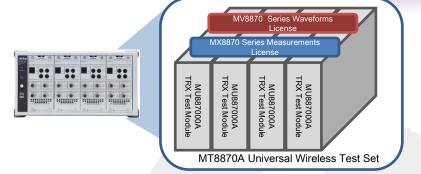
- All-in-one unit supporting assorted wireless standards tests
- Expandable by software
- Standards future-proof wideband hardware design



## **Supports Up to Four Modules**

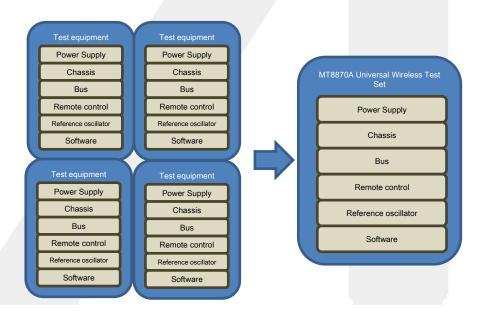
### Supports Four Modules

The MT8870A Universal Wireless Test Set supports up to four test modules in one main frame chassis.



### Shared Hardware Resources Cut Costs

- With four TRx modules installed in one MT8870A main frame, the shared power supply, chassis, internal communications bus, remote controller, reference frequency oscillator, software license, etc., cut capital costs.
- Installing four test modules cuts cost per unit.





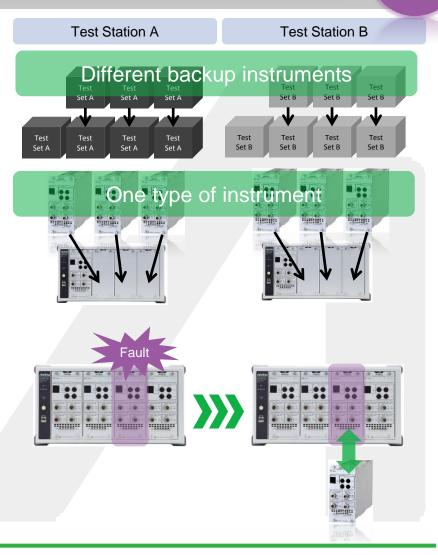
## **Modular Design Cuts Costs**

### Supports Flexible Manufacturing Line Changes

The MU887000A TRx Test Module easily supports production line configuration and model changes, eliminating backup instruments and cutting capital investment.

### Cuts Line Downtime

- Easy module swap-out cuts line downtime.
- No wasted time disconnecting remote control cables, power cables and coaxial cables on back panel so changeovers only take minutes.





### **Production Line Aware Platform**

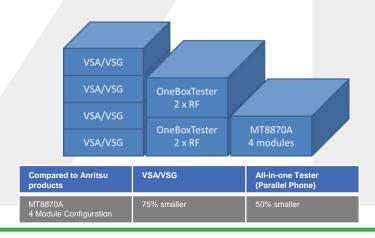
### Slimmed Down Auto-Measurements

- Inspection production lines use automeasurement programs to capture numeric measurement results from test set for pass/fail evaluation.
- Eliminating line displays and instrument front-panel buttons while supporting remote control via Ethernet or GPIB cuts instrument costs, helping reduce device production costs.

### 50% to 75% Smaller Footprint

Instead of four separate test stations each requiring setup, the all-in-one, high-performance MT8870A main frame with up to four installed test modules saves both production line space and setup time.







### **Shorter Measurement Times**

### Fast Measurements Independent of External PC


The Dual Core CPU, DDR3 memory and fast PCIe bus in each MU887000A TRx Test module assure fast measurements independent of the external PC.

### Signal Generator and Signal Analyzer in Each Test Module

Each of the four test modules installed in the main frame has an independently operated signal generator and signal analyzer supporting separate parallel testing of up to four mobiles.

### Large Memory

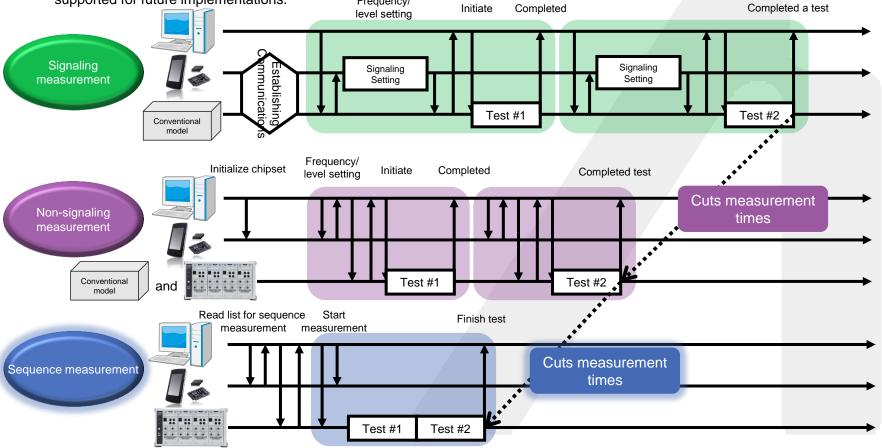
- 2-GB digitizer memory for Tx tests supports one-run, long-term capture.
- Rx test waveforms can be preloaded into 4-GB ARB memory, cutting reload times when switching wireless standards.





### Supports Latest Manufacturing Technologies

Signaling measurements using wireless communications to set devices and test set have long test times due to the time taken to
establish wireless communications. The supported non-signaling method cuts test times by omitting wireless communications and
controlling directly from an external PC. To eliminate communications with the external PC, the sequence measurement (List Mode)
function performing measurement between the device and instrument according to a known measurement sequence, is also
supported for future implementations.






## Expandable Platform

Multi **Standard**  **Expand** ability

### **Support Assorted Wireless Standards**

TRx measurements of all key wireless standards are supporting by installing the TRx test modules with optional measurement software packages and waveform files in the MT8870A Universal Wireless Test Set.



### **Easy Software Expansion**

Since hardware specifications are shared by all MU887000A modules, new standards are easily supported by adding software licenses.



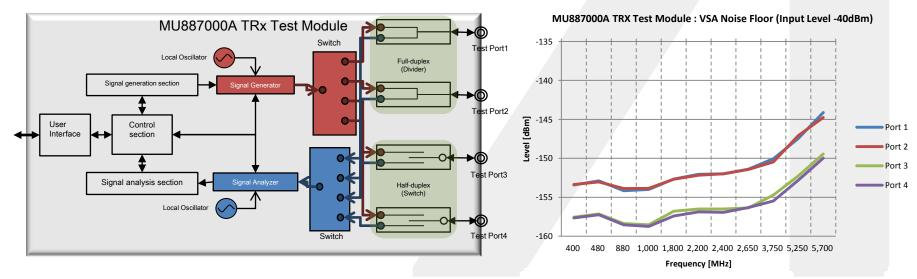


### Four Ports on Each TRx Test Module

Multi Standard Expand ability

### Two Connector Types

- Full-duplex (Test Port 1 and 2)
  - ✓ Test port for cellular applications supporting simultaneous TRx.
- Half-duplex (Test Port 3 and 4)
  - ✓ Supports either Tx or Rx with better input sensitivity than full duplex. Useful for WLAN antenna coupling measurements.
- All test ports are calibrated, eliminating the need for external couplers and switches.



Note: This values are typical values



## High-Performance/Wideband Platform

Multi Standard

Potential

### 160MHz Bandwidth as Standard

The latest 802.11ac wireless and LTE-Advanced bandwidth standards are supported as standard. Usually, upgrading bandwidth requires extra costs for changing instruments, adding options, etc., but since the MU887000A has a 160MHz wide bandwidth as standard, these extra costs are unnecessary.

### 10 MHz to 6 GHz Wide Frequency Range

- To provide future-proof frequency-band extendibility, the frequency band covers a wide range from 10 MHz at the lower end to 6 GHz (option) at the upper end.
- The wideband (10 MHz to 6 GHz) signal generator and signal analyzer support easy and smooth extendibility for new wireless standards, unlike dedicated test set supporting only specific frequencies.





## Key Facts

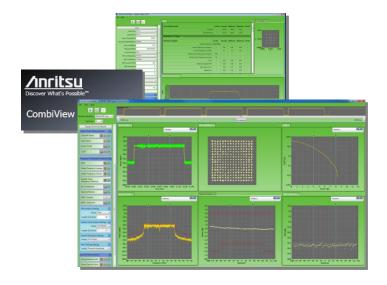
Model/Name	Parameters	Specifications
MT8870A Universal Wireless Test Set	Number of Slots	4
	Remote Control	Individual control of each module Ethernet (standard) or GPIB (option)
	User Interface	PC Applications (CombiTest/CombiView)
	Size and Mass	426 (W) × 221.5 (H) × 498 (D) mm (excluding protrusions), ≤30 kg (4 modules)
MU887000A TRx Test Module	Supported Systems	LTE FDD, W-CDMA (HSPA), GSM (GSM/GPRS/EGPRS), CDMA2000 (EV-DO), WLAN (802.11a/b/g/n/ac), Bluetooth BR/EDR/BLE
	Frequency Range	10 MHz to 6 GHz (standard: 3.8 GHz*) *Extend to 6 GHz as option
	Bandwidth	VSA: 160 MHz max. (200 Msa/s max.) VSG: 160 MHz max. (20 k to 200 Msa/s)
	RF Test Ports	4
	ARB Memory	4 GB (1 Gsa)
	Digitizer Memory	2 GB (256 Msa)
	Measurement Methods	Non-signaling (Direct Mode)

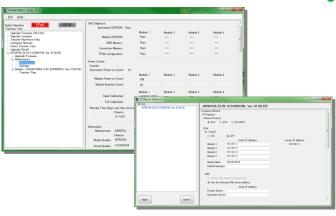
See product brochure for more details





## PC Applications





### CombiView

- CombiView is PC application software with a GUI for displaying detailed information, such as the test device Tx power and status, modulation constellation, etc., on a PC for use at R&D, on production lines, and at troubleshooting.
  - Graphical display of Tx measurement results using Windows interface
  - Remote control of MT8870A (MU887000A) via Ethernet and GPIB (option)
  - ✓ Setting of MT8870A (MU887000A)
  - ✓ Signal generator interface for Rx tests

### MT8870A Utility Tool

- The MX887900A is a utility tool software package for installing in a PC. It can be used to detect the networked MT8870A via Ethernet or GPIB (option) and for block updates such as internal firmware.
  - ✓ Displays details of MT8870A and MU887000A TRx Test Module(s) detected on network
  - ✓ MU887000A TRx Test Module firmware upgrade
  - Transfer waveform file
  - License registration



## MT8870A Supported Systems

	Number	Description	W-CDMA / HSPA	GSM / EDGE	LTE-FDD	CDMA2000	CDMA2000 1xEV-DO	802.11bgn(2.4G)	802.11bgn(2.4G) + 802.11an (5G)	802.11ac (5GHz)	Bluetooth BR/EDR/BLE
Module	MU887000A	TRX Test Module	~	~	•	•	•	~	~	•	<b>✓</b>
	MU887000A-001	6GHz Frequency Extension							~	•	
Measurement Software	MX887010A	Cellular Standards Sequence Measurement	~	~	•	•	•				
	MX887011A	W-CDMA/HSPA Uplink TX Measurement	~								
	MX887012A	GSM/EDGE Uplink TX Measurement		~							
	MX887013A	LTE FDD Uplink TX Measurement			•						
	MX887015A	CDMA2000 Reverse Link TX Measurement				•					
	MX887016A	1xEV-DO Reverse Link TX Measurement					•				
	MX887030A	WLAN 802.11b/g/a/n TX Measurement						~	~		
	MX887031A	WLAN 802.11ac TX Measurement								~	
	MX887040A	Bluetooth TX Measurement									•
Waveforms	MV887011A	W-CDMA/HSPA Downlink Waveforms	~								
	MV887012A	GSM/EDGE Downlink Waveforms		~							
	MV887013A	LTE FDD Downlink Waveforms			~						
	MV887015A	CDMA2000 Forward Link Waveforms				•					
	MV887016A	1xEV-DO Forward Link Waveforms					~				
	MV887030A	WLAN 802.11b/g/a/n Waveforms						•	•		
	MV887031A	WLAN 802.11ac Waveforms								~	
	MV887040A	Bluetooth Waveforms									<b>✓</b>



## MT8870A Summary

- Low-cost instrument for production lines
  - Low cost due to resource sharing by four modules in one main frame
  - Shared modules cut equipment investment
- Cuts measurements times
  - Supports fast calibration and fast verification sequence measurement
  - Each module has Dual Core CPU and high-speed bus
  - 4-slot module configuration supports four parallel measurements
- Supports mobile communications (cellular) and short range wireless
  - Supports assorted short range wireless standards, such as FM/Audio, as well as cellular
- Expandability
  - Individually controlled modules
  - Shared platform supports expansion by adding software
- Future-proof
  - Supports frequencies and bandwidths required for LTE-Advanced and IEEE802.11ac
  - Modular design offers low-cost expandability



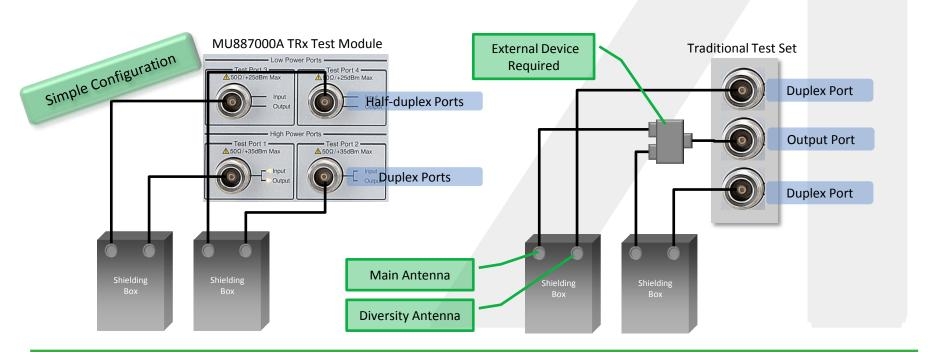
### MT8870A Universal Wireless Test Set Introduction

- Anritsu Mobile Communications Equipment Test Solution
- MT8870A Product Introduction
  - Measurement Instrument for Manufacturing
  - ➤ MT8870A/MU887000A Features
- Application Examples
  - Smartphone Manufacturing
  - Communication Module Manufacturing



### Advantages for Cellular Calibration

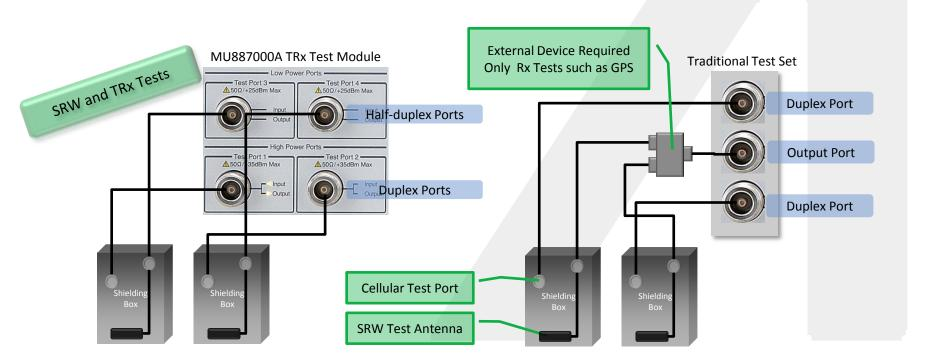
The MU887000A TRx Test Module RF front end is useful for cellular calibration.
Conventional instruments support only one connector for diversity antenna tests and
require an external switch to connect two shield boxes. The MU887000A TRx Test
Module has four RF test ports for connecting to two shield boxes without external
devices. As a result, not only does it eliminate external devices but it also simplifies
control software, supports fast switching, and controls external losses.





## Advantages for Short-Range Wireless Tests

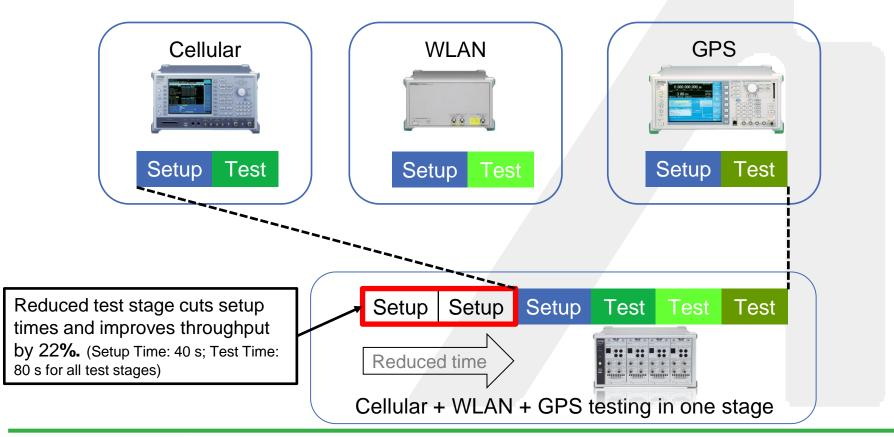
 Smartphone manufacturing requires both cellular and short-range wireless tests, such as WLAN, and the RF front end of the MU887000A TRx Test Module is useful for this too. Conventional instruments usually only have dedicated output ports in addition to the duplex ports for cellular tests and such ports only support Rx tests like GPS. These TRx modules each have two duplex and two half-duplex ports for running WLAN and Bluetooth tests as well.





### Improve Manufacturing Throughput by Cutting Setup

 Setup time is a large burden on manufacturing efficiency. Since one MT8870A main frame supports every test, wasteful setup time is eliminated.

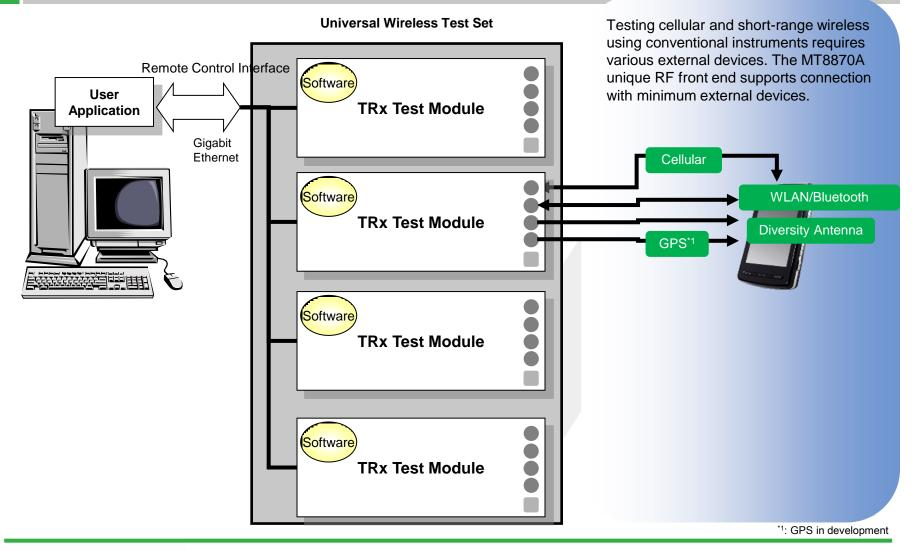




### **Streamline Cellular Production Line** Using four test ports supports connecting second DUT while measuring first DUT (2 antennas) (connect during measurements and cut **Universal Wireless Test Set** start up times). Remote Control Interface DUT #1 **Software** User **TRx Test Module Application** DUT #2 Gigabit Ethernet Software **TRx Test Module** DUT #2 DUT #1 Software **TRx Test Module DUT #2** DUT #1 Software **TRx Test Module** DUT #2

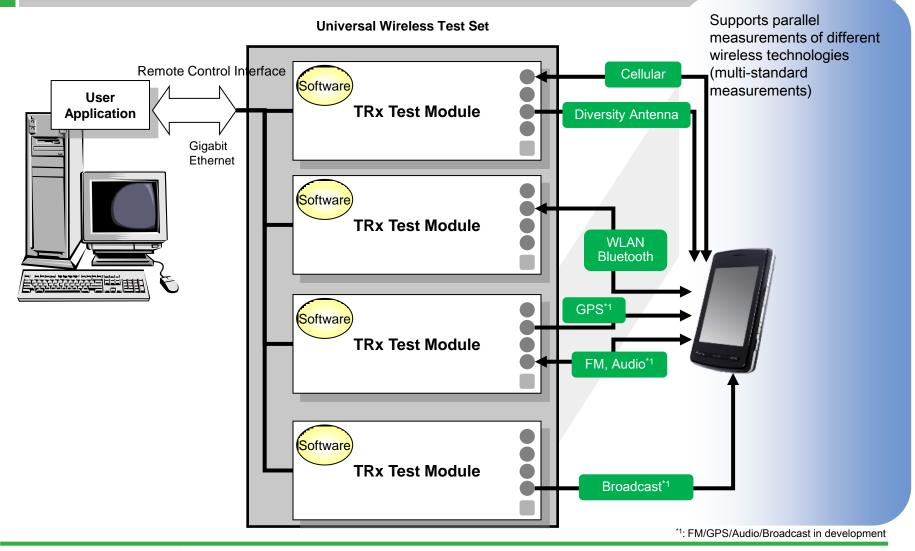


### Streamline Cellular Production Line including Non-cellular





## Smartphone Manufacturing (Parallel Test)





## Compatibility with Anritsu MT8820C

- The MT8870A Universal Wireless Test Set supports two types of remote commands: Native and SCPI.
- The Native commands are based on the MT8820C remote command set and have high compatibility, particularly for sequence measurements and calibration.
- Compatibility with the MT8820C helps minimize MT8870A installation costs.





## **Smartphone Manufacturing**





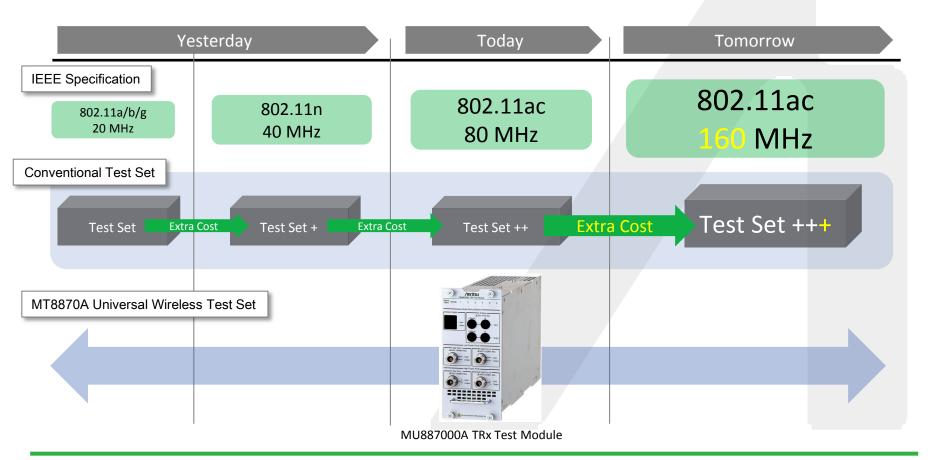
### MT8870A Universal Wireless Test Set Introduction

- Anritsu Mobile Communications Equipment Test Solution
- MT8870A Product Introduction
  - ➤ Measurement Instrument for Manufacturing
  - MT8870A/MU887000A Features
- Application Examples
  - Smartphone Manufacturing
  - Communication Module Manufacturing



## Advantages for 802.11ac Manufacturing

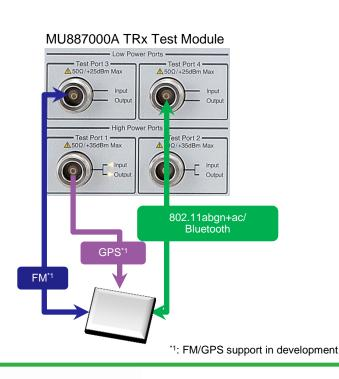
Testing 802.11ac does not require extra costs because the MU887000A
 TRx Test Module supports the 160MHz bandwidth as standard.

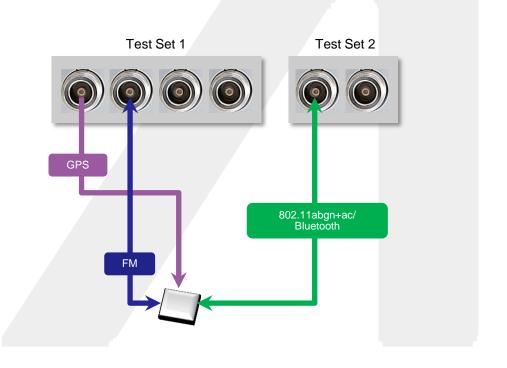




### All-in-one Unit Supports 11ac Combo Module

- The MU887000A TRx Test Module with four RF test ports supports connection with 802.11ac Combo Modules (80/160 MHz) without external devices.
- Wide frequency range from 10 MHz to 6 GHz (option) supporting multiple wireless technologies in one unit.

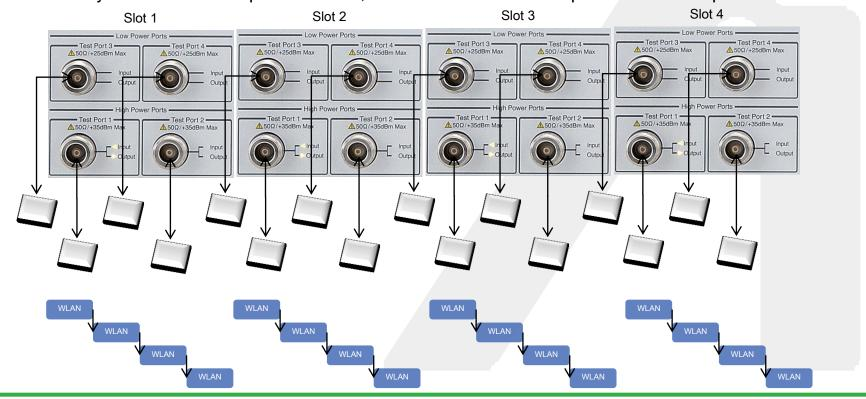






### **16 Simultaneous Connections**

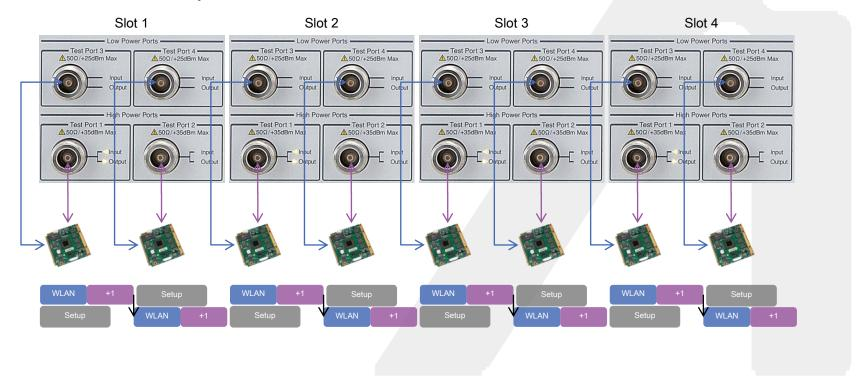
- Versatile development flexibility with four devices connected to each of four modules
- Up to 16 test fixtures can be connected to a single MT8870A test set when fully loaded with 4 MU887000A TRX modules. As each module is completely independent, this facilitates the testing of four devices in parallel. This test system approach eliminates the need for external combiners in a test system which have poor isolation, and also reduces the required test fixture path calibration.





## Improves System Efficiency

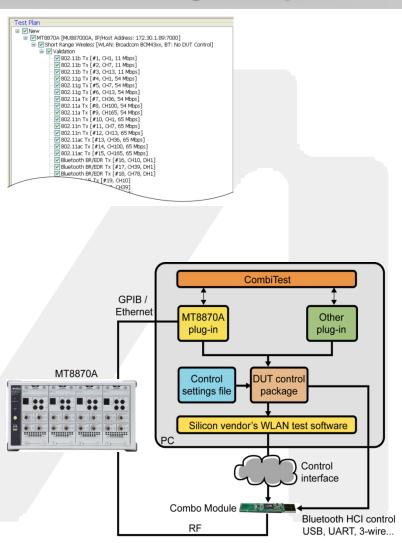
- Versatile development flexibility with four devices connected to each of four modules
- Connecting two DUT devices each with two RF terminals to each of the four TRx test modules supports simultaneous connection of 8 test devices, simplifying system setup for 802.11 diversity antenna tests.





## CombiTest Supporting Control of Key Chipsets

- Simple and fast PC application for creating individual calibration, validation and manufacturing test plans.
  - Easy drag-and-drop interface.
  - Create and execute test plans including 802.11 and Bluetooth TRx test cases.
  - Automatically save results including graphic displays to database.
- Chipset control package
  - Control packages developed in cooperation with major chipset developer.
  - Automatically set and control chipset.
  - Create and edit completely automated test in few minutes.





## Manufacturing Communications Modules



The MT8870A cuts communication module manufacturing costs.



## Note







### United States

**Anritsu Company** 

1155 East Collins Blvd., Suite 100, Richardson, TX 75081, U.S.A. Toll Free: 1-800-267-4878 Phone: +1-972-644-1777 Fax: +1-972-671-1877

#### Canada

#### Anritsu Electronics Ltd.

700 Silver Seven Road, Suite 120, Kanata. Ontario K2V 1C3, Canada Phone: +1-613-591-2003 Fax: +1-613-591-1006

#### Brazil

#### Anritsu Eletrônica Ltda.

Praça Amadeu Amaral, 27 - 1 Andar 01327-010 - Bela Vista - São Paulo - SP - Brazil Phone: +55-11-3283-2511 Fax: +55-11-3288-6940

#### Mexico

#### Anritsu Company, S.A. de C.V.

Av. Ejército Nacional No. 579 Piso 9, Col. Granada 11520 México, D.F., México Phone: +52-55-1101-2370 Fax: +52-55-5254-3147

#### United Kingdom Anritsu EMEA Ltd.

200 Capability Green, Luton, Bedfordshire, LU1 3LU, U.K. Phone: +44-1582-433200 Fax: +44-1582-731303

#### France Anritsu S.A.

12 avenue du Québec, Bâtiment Iris 1- Silic 612, 91140 VILLEBON SUR YVETTE, France Phone: +33-1-60-92-15-50 Fax: +33-1-64-46-10-65

#### Germany Anritsu GmbH

Nemetschek Haus, Konrad-Zuse-Platz 1 81829 München, Germany Phone: +49-89-442308-0 Fax: +49-89-442308-55

#### Italy

#### Anritsu S.r.l.

Via Elio Vittorini 129, 00144 Roma, Italy Phone: +39-6-509-9711 Fax: +39-6-502-2425

#### Sweden

#### Anritsu AB

Borgarfjordsgatan 13A, 164 40 KISTA, Sweden Phone: +46-8-534-707-00 Fax: +46-8-534-707-30

#### Finland

#### Anritsu AB

Teknobulevardi 3-5, FI-01530 VANTAA, Finland Phone: +358-20-741-8100 Fax: +358-20-741-8111

#### Denmark

#### Anritsu A/S (Service Assurance) Anritsu AB (Test & Measurement)

Kay Fiskers Plads 9, 2300 Copenhagen S, Denmark Phone: +45-7211-2200 Fax: +45-7211-2210

#### Russia

#### Anritsu EMEA Ltd.

#### Representation Office in Russia

Tverskaya str. 16/2, bld. 1, 7th floor. Russia, 125009, Moscow Phone: +7-495-363-1694 Fax: +7-495-935-8962

#### • United Arab Emirates Anritsu EMEA Ltd.

#### **Dubai Liaison Office**

P O Box 500413 - Dubai Internet City Al Thuraya Building, Tower 1, Suit 701, 7th Floor Dubai, United Arab Emirates Phone: +971-4-3670352 Fax: +971-4-3688460

#### Singapore Anritsu Pte. Ltd.

60 Alexandra Terrace, #02-08, The Comtech (Lobby A) Singapore 118502 Phone: +65-6282-2400

Fax: +65-6282-2533

#### • India

#### Anritsu Pte. Ltd.

#### **India Branch Office**

2nd & 3rd Floor, #837/1, Binnamangla 1st Stage, Indiranagar, 100ft Road, Bangalore - 560038, India Phone: +91-80-4058-1300 Fax: +91-80-4058-1301

#### • P.R. China (Shanghai)

Anritsu (China) Co., Ltd.
Room 1715, Tower A CITY CENTER of Shanghai,
No.100 Zunyi Road, Chang Ning District,
Shanghai 200051, P.R. China Phone: +86-21-6237-0898 Fax: +86-21-6237-0899

### • P.R. China (Hong Kong)

Anritsu Company Ltd.
Unit 1006-7, 10/F., Greenfield Tower, Concordia Plaza,
No. 1 Science Museum Road, Tsim Sha Tsui East, Kowloon, Hong Kong, P.R. China Phone: +852-2301-4980 Fax: +852-2301-3545

#### Japan

#### **Anritsu Corporation**

8-5, Tamura-cho, Atsugi-shi, Kanagawa, 243-0016 Japan Phone: +81-46-296-1221 Fax: +81-46-296-1238

#### Korea

#### Anritsu Corporation, Ltd.

502, 5FL H-Square N B/D, 681 Sampyeong-dong, Bundang-gu, Seongnam-si, Gyeonggi-do, 463-400 Korea Phone: +82-31-696-7750 Fax: +82-31-696-7751

#### Australia

#### Anritsu Pty. Ltd.

Unit 21/270 Ferntree Gully Road, Notting Hill, Victoria 3168. Australia Phone: +61-3-9558-8177 Fax: +61-3-9558-8255

#### • Taiwan

### Anritsu Company Inc.

7F, No. 316, Sec. 1, NeiHu Rd., Taipei 114, Taiwan Phone: +886-2-8751-1816

Fax: +886-2-8751-1817

1203

Please Contact: