Tektronix[®]

Tektronix Thunderbolt 3/4

Receiver Test Suite Datasheet



Improve accuracy and precision of Thunderbolt 3/4 Receiver Calibration (TP3' and TP3) and Tests with Tektronix automation software. The software removes the complexity of receiver testing with a step-by-step user interface, that has been designed by industry leaders engaged in the standards bodies to drive the latest specifications to maturity. Industry engagement ensures our software will evolve in step with the technology. Achieving the correct balance of simplicity and user control, has been at the forefront of the design team to ensure your device can complete the correctly calibrated stress and perform efficiently with optimized PHY settings.

Applications

Thunderbolt 3/4

- One click option to complete entire calibration in both TP3' and TP3
- · Option to view summary after key calibration steps
- Table or Eye Diagram view in Input Eye Diagram and Stressed Eye Calibration
- Option to perform manual calibration in Input Eye Diagram and Stressed Eye Calibration
- Automatic Insertion Loss calculation in TP3
- Detailed report with Eye Diagram
- · Option to choose analysis tool between DPOJET and Sigtest
- Option to resume partially complete calibrations


TP3' Calibration

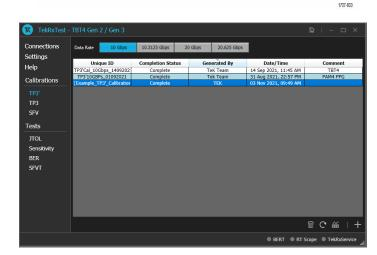
The TP3' is mandatory for all devices to ensure tolerances are met at the defined reference plane. Tektronix Thunderbolt 3/4 Receiver Test wizard will guide the user through all the necessary steps as per the specification requirements to ensure future calibration steps complete

with ease. Some of the test parameters are used in TP3 calibration that is needed to complete the stressed eye tests.

TP3' Calibration Highlights

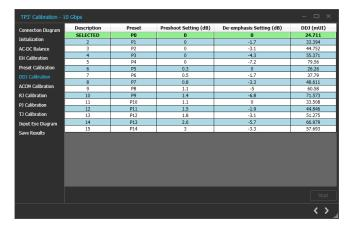
- Signal validation, skew correction, and channel polarity check as part of equipment initialization
- Option to perform entire TP3' calibration in one click!
- AC-DC voltage difference minimization using De-emphasis
- Parallel Preshoot and De-emphasis calibration with summary
- Preset selection with minimum Data Dependent Jitter (DDJ)
- Input eye height calibration for 700 mV p-p (Differential)
- AC-common mode noise calibration for 100 mV p-p target at 400 MHz sinusoidal frequency
- Random Jitter (RJ) calibration for 0.14 UI p-p target



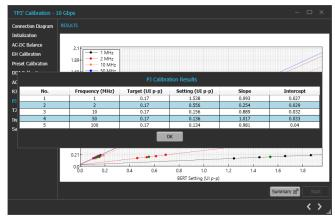


DDJ and PJ calibration

- Perform automated DDJ calibration for all preset combinations to find least DDJ
- Perform automated PJ calibration with 0.17 UI p-p target for 1, 2, 10, 50, and 100 MHz
- Separate linear curves for each PJ frequency
- Option to view calibration summary for each frequency



DDJ calibration

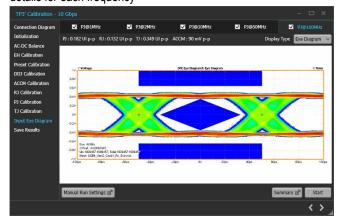


PJ calibration

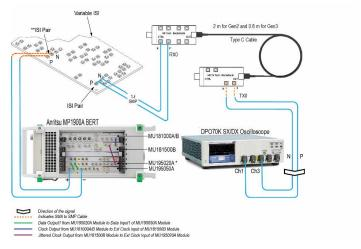
Input Eye Diagram

- Automated procedure for Input Eye Diagram for each PJ frequency
- Option to re-run calibration for selected frequencies
- Ability to verify results for customized settings
- Option to change Display Type Table or Eye Diagram

Summary with calibrated amplitude, eye height and eye width details for each frequency



TP3 Calibration



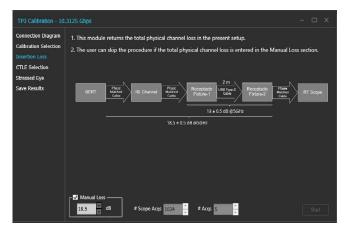
Setup Diagram



TP3 calibration view

Insertion Loss

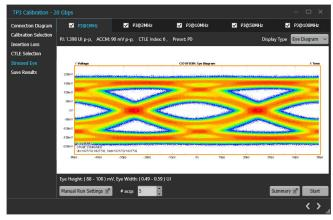
- Automated procedure to compute total physical channel loss
- Block diagram displaying the signal path



TP3 Insertion Loss

TP3 Stressed Eye calibration

- · Eye diagram for each PJ frequency
- · Option to change Display Type Table or Eye Diagram
- Summary with calibrated amplitude, stress, eye height, and eye width details for each frequency
- Option to re-run calibration for chosen frequencies
- · Ability to verify results for customized settings

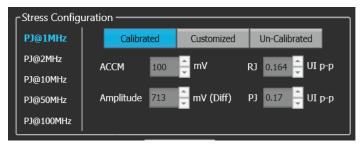


TP3 Stressed Eye calibration

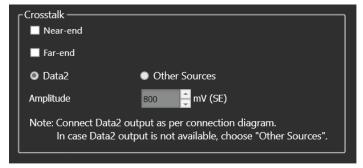
Thunderbolt receiver tests

- Option to select TP3'/TP3 calibration file to run Rx Test
- Option to select calibrated, uncalibrated, and customized stresses for each frequency
- Far-End Crosstalk feature in JTOL test and Sensitivity test
- · Near-End Crosstalk feature in all tests
- · Log-Log and Semi-Log charts in JTOL and Sensitivity test
- Option to configure Electrical Test Tool (ETT)

- User-defined BER Execution time to run the test
- Search algorithms for JTOL and Sensitivity tests Linear, Binary, and Log



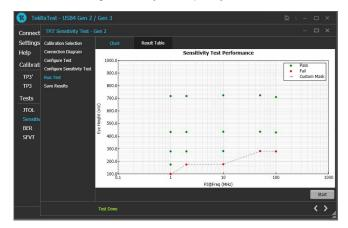
Stress configuration



Crosstalk

Sensitivity test highlights

- Test performance shown in chart and table format
- Performance margin for every PJ frequency shown

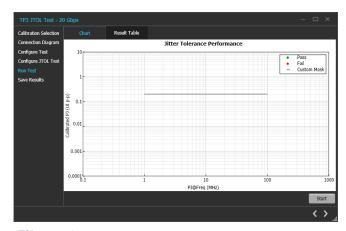


Test performance

JTOL tests

Easy configuration and tun of JTOL tests.

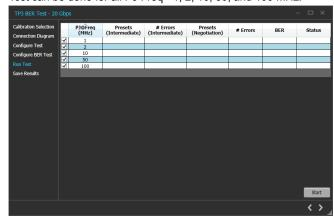
- · Test performance shown in chart and table format
- · Performance margin for every PJ frequency shown



JTOL test results


BER tests

- Test performance shown in table format
- Performance margin for every PJ frequency shown
- Test can be done for all PJ Freq 1, 2, 10, 50, and 100 MHz.

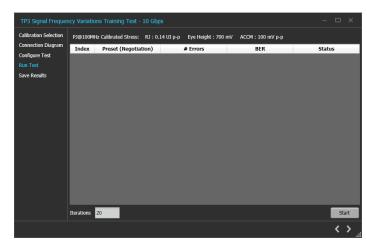


Signal Frequency Variations Calibration and tests

- Calibration of SSC parameters at TP3' or TP3
- Ability to perform tests at TP3' or TP3 with calibrated SSC parameters
- Results summarized in tabular form for calibration and tests



Signal Frequency Variations calibration

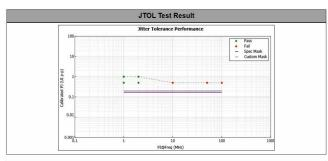


Signal Frequency Variations Training test

Results and Reports

- Detailed report of each calibration and test with summary
- Reporting includes TP3' / TP3 calibration results appended to test results

Test Configuration									
JTOL Test	Test Durat	Test Duration: 1000 s							
	Search Ale	Search Alogrithm: UpLog							
	Link #: Sir	Link #: SingleLane , Lane #: Zero							
	BER Meas	BER Measurement Pattern: PRBS31							
	Initial Pres	Initial Preset: P5							
	DUT Type	DUT Type: Receptacle							
	TigerLake	TigerLake: Enabled							
	SwapLane	SwapLane: None							
	Tested Po	Tested Port: 0							
	Near-end	Near-end Crosstalk: Disabled							
	Far-end C	Far-end Crosstalk: Disabled							
		PJ@Freq (MHz)	Stress Type	RJ (UI p-p)	Amplitude (mV)	ACCM (mV)			
		1 Calibrated 0.212 2 Calibrated 0.176		0.212	718	100			
				0.176	718	100			
		10 Calibrated 0.176 718				100			
		50 Calibrated 0.192 718 100							
		100 Calibrated 0.14 718 100							



Index	PJ@Freq (MHz)	PJ Setting (UI p-p)	Calibrated PJ (UI p-p)	Errors	Status
1	1.00	0.500	5.100	0	Pass
2	1.00	1.000	10.594	0	Pass
3	2.00	0.500	1.866	0	Pass
4	2.00	1.000	3.858	0	Pass
5	10.00	0.500	0.530	877	Fail
6	50.00	0.500	0.446	1,257	Fail
7	100.00	0.500	0.436	11.	Fail

		Test C	Configuratio	n					
BER Test	SSC Profile: Triangular, Down Spread								
	SSC Deviation:	SSC Deviation: 5400 ppm							
	SSC Frequency	SSC Frequency: 36000 Hz							
	Test Duration: 5 s								
	Link: Dual Lane, Tested Lane: 0								
	BER Measuren	BER Measurement Pattern: PRBS31							
	Initial Preset: P0								
	DUT Type: All								
	TigerLake: Disabled								
	Swap Lane: None								
	Tested Port: 1								
	Near-end Crosstalk: Enabled								
	Stress Configuration								
	PJ@Freq (MHz)	Stress Type	RJ (UI p-p)	PJ (UI p-p)	Eye Height (mV)(Diff)	ACCM (mV p-p)			
	1	Calibrated	0.212	0.17	706	100			
	2	Calibrated	0.224	0.17	700	100			
	10	Calibrated	0.204	0.17	706	100			
	50 Calibrated 0.24 0.17 706 100								
	100 Calibrated 0.14 0.222 706 100								

	BER Test Results							
PJ@Freq (MHz)	Presets (Intermediate)	# Errors (Intermediate)	Presets (Negotiation)	# Errors	BER	Status		
1	P12 P12 P12 P12	0 0 0 0	P12	0	0	Pass		
2	P12 P12 P12 P12	0 0 0 0	P12	0	0	Pass		
10	P12 P12 P12 P12	0 0 0 0	P12	0	0	Pass		
50	P12 P12 P12 P12	0 0 0 0	P12	0	0	Pass		
100	P12 P12 P12 P12	0 0 0 0	P12	0	0	Pass		
End of Report								

Ordering information

Required equipment and accessories

Equipment	Vendor	Туре	R/O	Qty	Description
MP1900A	Anritsu	Equipment	Required	1	20 Gb/s, BERT configuration available upon request
DPO72304SX or DPO72304DX or Oscilloscope of higher bandwidth	Tektronix	Equipment	Required	1	Tektronix Real time Oscilloscope Bandwidth ≥21 GHz, ≥2-channel oscilloscope
CIO – DPOJET plugin	Tektronix	Software	Required	1	Pre-requisite option for TBT3/4
DIA-DPOJET Advanced option	Tektronix	Software	Required	1	Pre-requisite option for TBT3/4
SDLA64	Tektronix	Software	Required	1	Pre-requisite option for TBT3/4
PMCABLE1M	Tektronix	Accessory	Required	3	Precision Phase Matched Cable Pair, 1 m
640-0961-000	Wilder	Equipment	Required	1	USB4 controller and fixture (USB4-TPA-UC-K)
ST2643	Fairview Microwave	Accessory	Required	4	SMP terminators
SM8852	Fairview Microwave	Accessory	Required	6	2.92 mm (female) to SMP (female) Cable or Adapter
PCIe Gen4 ISI Fixture	PCI-SIG	Accessory	Required	1	This will be replaced when an approved version is made available
0.8 m and 2 m USB Type-C cables	Any USB-IF approved cable	Accessory	Required	1 each	USB Type C Cables
RXSW-NLP-TBT34 or	Tektronix	Software	Required	1	License; Thunderbolt 3 and 4 Receiver automation software for Tektronix scopes and Anritsu BERT; Perpetual; Node-Locked
RXSW-NL1-TBT34 or					License; Thunderbolt 3 and 4 Receiver automation software for Tektronix scopes and Anritsu BERT; 1 year subscription; Node-Locked
RXSW-FLP-TBT34 or					License; Thunderbolt 3 and 4 Receiver automation software for Tektronix scopes and Anritsu BERT; Perpetual; Floating
RXSW-FL1-TBT34					License; Thunderbolt 3 and 4 Receiver automation software for Tektronix scopes and Anritsu BERT; 1 year subscription; Floating

Host system software requirements

Microsoft Windows 10







Tektronix is registered to ISO 9001 and ISO 14001 by SRI Quality System Registrar.

ASEAN / Australasia (65) 6356 3900 Belgium 00800 2255 4835" Central East Europe and the Baltics +41 52 675 3777 Finland +41 52 675 3777 Hong Kong 400 820 5835 Japan 81 (120) 441 046 Middle East, Asia, and North Africa +41 52 675 3777 People's Republic of China 400 820 5835 Republic of Korea +822 6917 5084, 822 6917 5080 Spain 00800 2255 4835"

Taiwan 886 (2) 2656 6688

Austria 00800 2255 4835*
Brazil +55 (11) 3759 7627
Central Europe & Greece +41 52 675 3777
France 00800 2255 4835*
India 000 800 650 1835
Luxembourg +41 52 675 3777
The Netherlands 00800 2255 4835*
Poland +41 52 675 3777
Russia & CIS +7 (495) 6647564
Sweden 00800 2255 4835*
United Kingdom & Ireland 00800 2255 4835*

Balkans, Israel, South Africa and other ISE Countries +41 52 675 3777 Canada 1 800 833 9200
Denmark +45 80 88 1401
Germany 00800 2255 4835*
Italy 00800 2255 4835*
Mexico, Central/South America & Caribbean 52 (55) 56 04 50 90
Norway 800 16098
Portugal 80 08 12370
South Africa +41 52 675 3777

Switzerland 00800 2255 4835*

USA 1 800 833 9200

* European toll-free number. If not accessible, call: +41 52 675 3777

For Further Information. Tektronix maintains a comprehensive, constantly expanding collection of application notes, technical briefs and other resources to help engineers working on the cutting edge of technology. Please visit www.tek.com. Copyright © Tektronix, Inc. All rights reserved. Tektronix products are covered by U.S. and foreign patents, issued and pending. Information in this publication supersedes that in all previously published material. Specification and price change privileges reserved. TEKTRONIX and TEK are registered trademarks of Tektronix, Inc. All other trade names referenced are the service marks, trademarks, or registered trademarks of their respective companies.

28 Jan 2022 61W-73858-0 www.tek.com

